Subject: Installing Renegade in 2024

Posted by Goztow on Tue, 30 Jan 2024 19:03:19 GMT

View Forum Message <> Reply to Message

Renegade Installation Guide

Video guide to install the steam version

Written guide with 3 install methods

1. Install the game

Method 1: If you still have your CD/DVD, a CD/DVD reader and your serial key, use them to install Renegade

Method 2: If you don't have your CD/DVD and/or CD/DVD reader but still have your serial key, you can get the disc images to install Renegade from

https://downloads.cncfps.com/Renegade/Game/ (Ones that end in .iso)

Method 3: If you have neither of those, you can buy the game:

- bundled in The Ultimate Collection (17 C&C games) from the EA app / origin: They apparently made it harder to find on origin so you need to install the EA app and search for "The Ultimate Collection" to buy it
- bundled in The Ultimate Collection (17 C&C games) from steam:

https://store.steampowered.com/bundle/39394/Command__Conquer_The_Ultimate_Collection/

- If you have EA play (EA play costs 3,99 € per month for access to a large amount of games), the ultimate collection is included! It's a cheap way of trying out Renegade. You can access EA play through EA play or on origin: direct steam link

https://store.steampowered.com/app/2229890/Command__Conquer_Renegade/. Beware: this is a monthly subscription, if you want a one time purchase then buy the ultimate collection

There's more info about the ultimate collection here:

https://www.ea.com/games/command-and-conquer

More info about Renegade on steam:

https://www.renegadeforums.com/index.php?t=msg&th=41281&start=0&

2. Install the TT Patch

Install the TT patch from https://www.tiberiantechnologies.org/Downloads . It is considered essential to play Renegade nowadays. It activates online gameplay, adds widescreen support and adds a lot of bug fixes

Beware: the latest TT patch no longer runs on Windows XP

3. Launch Renegade

Launch renegade by double clicking the shortcut on your desktop. On first launch you may get the Renegade config like this:

you can see on this image I have a double screen (2 monitor lines). Click on display 1 and configure it as you see fit, then hit "ok" and then relaunch Renegade. You may need to run renegade as administrator the first time to save these settings.

Once you get in the Renegade game menu: Click multiplay internet

and then gamespy.

If you installed the TT patch correctly, you will get a list of servers you can join.

On first launch it is recommended to go to the options and set a nickname

If you have trouble setting Renegade up, post in here and we will help you out!

Known steam related bug:

If you have a problem with "rubber banding" or you cannot move when you join an online game with the steam version, then do this:

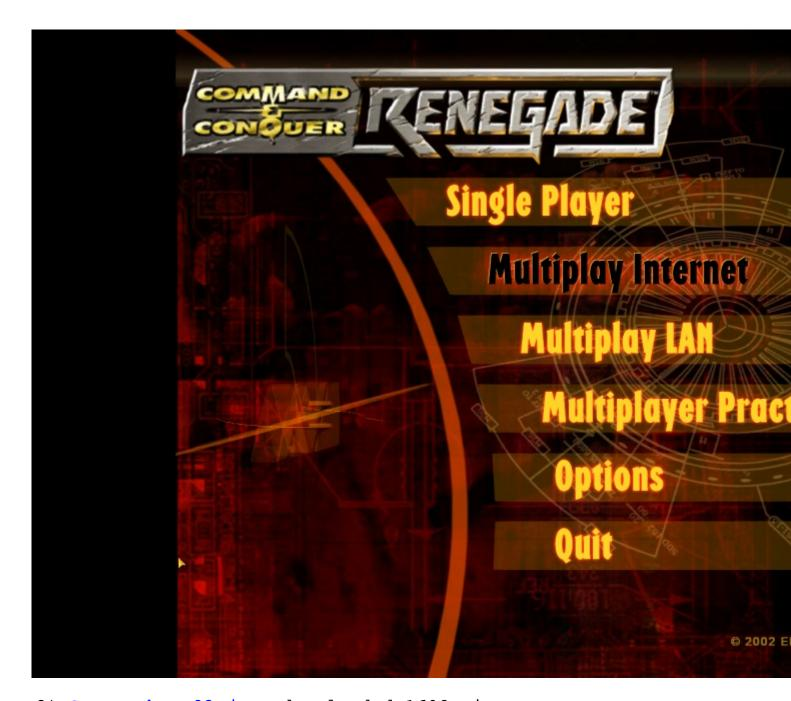
- join an online server
- hit F8, a command prompt will show up in the top left corner
- type: net update rate 30

this will set your net update rate to a value different from 0, which is a bug in the steam release.

File Attachments

1) Screenshot.22.jpg, downloaded 1702 times

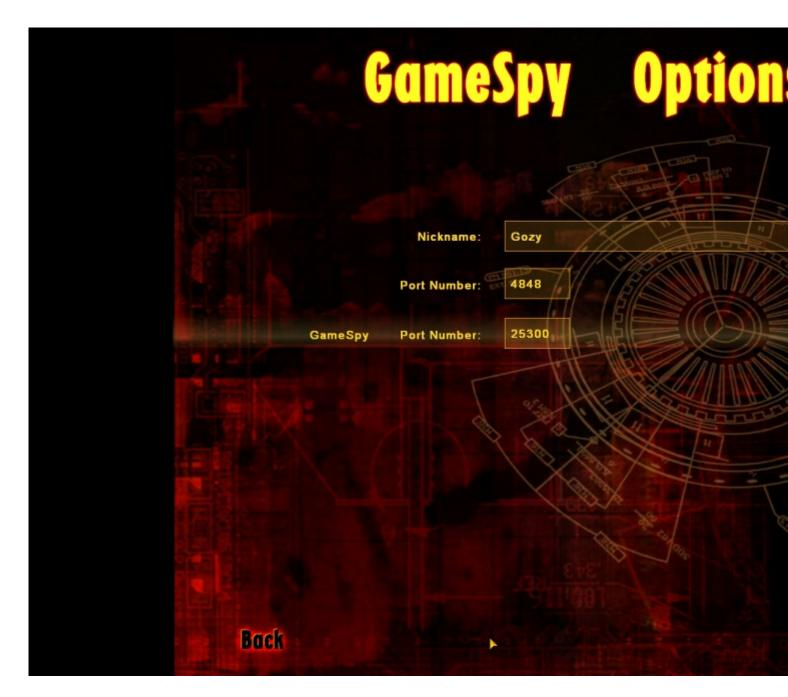
Page 2 of 13 ---- Generated from Command and Conquer: Renegade Official Forums



2) Screenshot.23.jpg, downloaded 1698 times



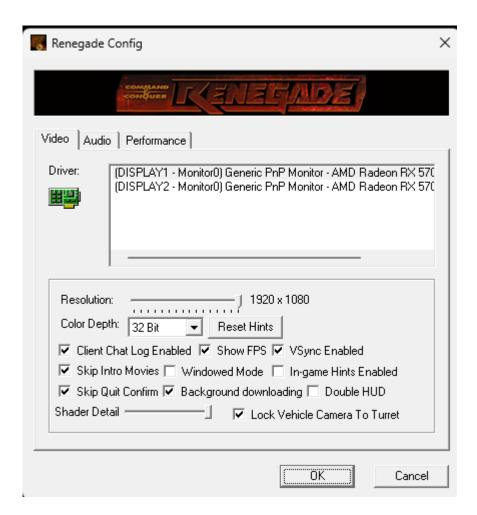
3) Screenshot.25.jpg, downloaded 1710 times



4) Screenshot.26.jpg, downloaded 1683 times



5) Screenshot 2024-01-30 200400.png, downloaded 1445 times



Subject: Re: Installing Renegade in 2024

Posted by KobraOps on Fri, 16 Feb 2024 21:26:14 GMT

View Forum Message <> Reply to Message

In case you're like me and no longer have a gaming PC. I have Renegade running smoothly on my M1 Macbook Pro using Parallels (I paid for one time license instead of a subscription).

Also I haven't personally tried this but VMware Fusion is free and might be able to run it as well.

Subject: Re: Installing Renegade in 2024

Posted by escelade3 on Sat, 17 Feb 2024 02:57:41 GMT

View Forum Message <> Reply to Message

I've been running renegade on windows for almost 10 years. Apple computers have a program in the apps folder called "bootcamp"

You can set up a partition and dual boot windows 10 on your mac, it's free and works flawlessly.

Subject: Re: Installing Renegade in 2024

Posted by KobraOps on Mon, 19 Feb 2024 00:25:39 GMT

View Forum Message <> Reply to Message

Bootcamp is not compatible with modern Macs (Apple silicon CPUs).

Subject: Re: Installing Renegade in 2024

Posted by Starbuzz on Wed, 28 Feb 2024 11:31:47 GMT

View Forum Message <> Reply to Message

These instructions worked like a charm exactly as they were written; thanks Goztow!

Goztow wrote on Tue, 30 January 2024 14:03

Beware: for the next update, TT patch will require you to run Windows 10 or 11.

Any hint on when we can expect this to happen? Later this year? Next year? Around which month etc...

edit: only asking because my Renegade computer runs on Win 7 Pro.

Subject: Re: Installing Renegade in 2024

Posted by Goztow on Wed, 28 Feb 2024 16:54:13 GMT

View Forum Message <> Reply to Message

This update was already released AFAIK. Maybe it staid win 7 compatible after all.

Subject: Re: Installing Renegade in 2024

Posted by Starbuzz on Wed, 28 Feb 2024 21:29:45 GMT

View Forum Message <> Reply to Message

great! "fingers-crossed"

Subject: Re: Installing Renegade in 2024

Posted by Jerad2142 on Wed, 28 Feb 2024 22:23:18 GMT

View Forum Message <> Reply to Message

Pretty sure we're not moving 4.x to require 10/11, 5.x might require 10/11 though.

Subject: Re: Installing Renegade in 2024

Posted by Starbuzz on Wed, 28 Feb 2024 22:48:33 GMT

View Forum Message <> Reply to Message

fair enough - gives me some time before having to upgrade.

Subject: Re: Installing Renegade in 2024

Posted by Jerad2142 on Thu, 29 Feb 2024 01:05:25 GMT

View Forum Message <> Reply to Message

You can actually get win 10 for free if you have a legit 7 install just by running the windows upgrade if I recall correctly:

https://www.microsoft.com/en-us/software-download/windows10

Subject: Re: Installing Renegade in 2024

Posted by Flapstick on Fri, 01 Mar 2024 22:23:41 GMT

View Forum Message <> Reply to Message

Renegade also runs smoothly using CrossOver on MacOS and Linux. No windows license needed.

Subject: Re: Installing Renegade in 2024

Posted by Goztow on Tue, 19 Mar 2024 06:16:17 GMT

View Forum Message <> Reply to Message

Added a video install guide, thanks to pwncall!

Subject: Re: Installing Renegade in 2024

Posted by ballstein on Wed, 20 Nov 2024 05:21:05 GMT

View Forum Message <> Reply to Message

Hello!

Stoked to try to play again. I ended up purchasing Renegade via Steam and have had nothing but issues.

I installed it and tried loading it and it ran through the opening credits/video but as soon as that stopped it just exits out to my home screen with a window that pops up saying

"Compatibility settings have been applied" Renegade.exe Westwood Studios To fix a Compatibility problem, Compatibility settings were applied to the program. These settings will be used the next time you run the program.

Two boxes show up underneath, 1st being "run using Compatibility settings" and 2nd is "cancel"

So I click on the 1st option and nothing happens.

I ended up in this thread and downloaded the TT patch (I think? I downloaded the latest release....version 4.8 update 3) and it is still doing the same thing...running through the opening credits/movie and then going back to the Compatibility issue....

What should I do?

I just bought this laptop, a Dell Inspiron 16 5640

Edit to add: i installed red alert 2 amd it works fine

Subject: Re: Installing Renegade in 2024

Posted by ballstein on Thu, 21 Nov 2024 16:26:30 GMT

View Forum Message <> Reply to Message

Well I finally watched the installation video iRANian posted and got it to work. Not sure why I didn't watch it in the first place, guess I'm a stubborn old man now :biggrin:

See yall soon!

Subject: Re: Installing Renegade in 2024

Posted by Goztow on Fri, 22 Nov 2024 07:08:26 GMT

View Forum Message <> Reply to Message

God to hear! See you on the battlefield!

Subject: Re: Installing Renegade in 2024

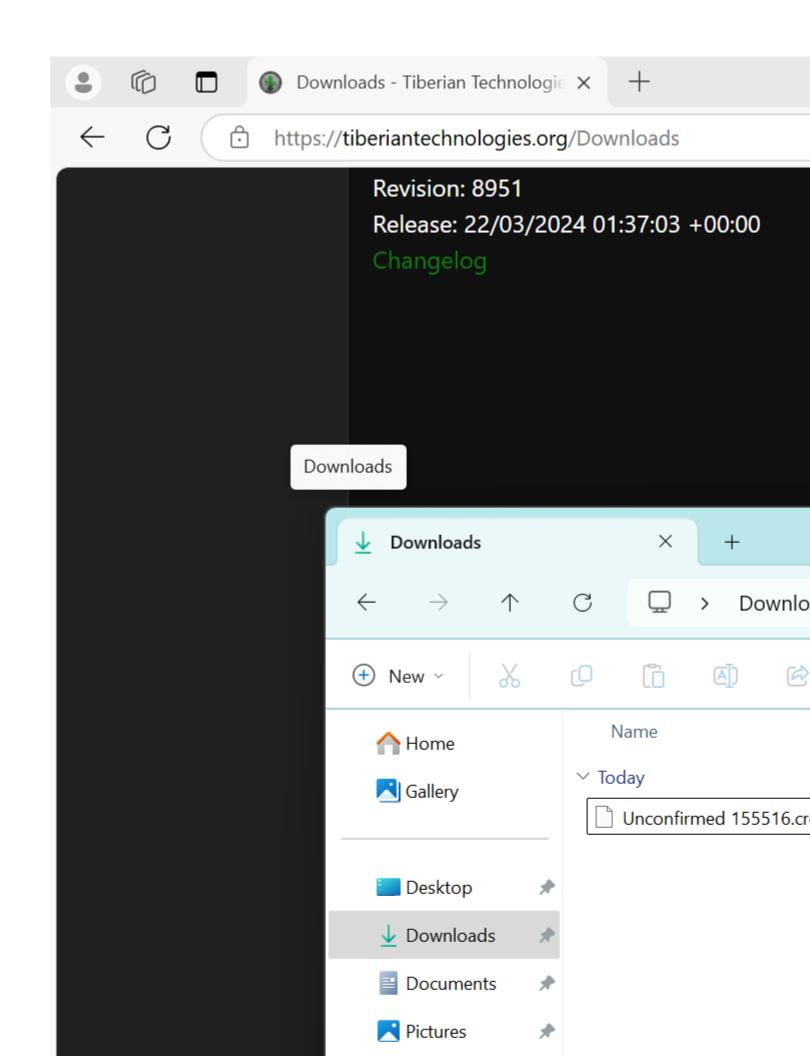
Posted by ballstein on Mon, 02 Dec 2024 04:53:57 GMT

View Forum Message <> Reply to Message

Well, I thought I got it....I downloaded the TT patch and it won't do anything but say the scripts aren't commonly downloaded. Make sure you trust the scripts before you open it. And then I look into my downloads folder and it's just a crdownload file. I have no idea how to get by this....please help.

File Attachments
1) Screenshot (1).png, downloaded 619 times

Page 11 of 13 ---- Generated from Command and Conquer: Renegade Official Forums



Subject: Re: Installing Renegade in 2024 Posted by Unstoppable on Mon, 02 Dec 2024 19:58:51 GMT

View Forum Message <> Reply to Message

https://letmegooglethat.com/?q=microsoft+edge+file+isn%27t+commonly+downloaded

Subject: Re: Installing Renegade in 2024

Posted by Jerad2142 on Sun, 08 Dec 2024 08:02:16 GMT

View Forum Message <> Reply to Message

Click see more and there is a keep option.